

Examiners' Report June 2022

GCSE Chemistry 1CH0 1H



Edexcel and BTEC Qualifications

Edexcel and BTEC qualifications come from Pearson, the UK's largest awarding body. We provide a wide range of qualifications including academic, vocational, occupational and specific programmes for employers. For further information visit our qualifications websites at <u>www.edexcel.com</u> or <u>www.btec.co.uk</u>.

Alternatively, you can get in touch with us using the details on our contact us page at <u>www.edexcel.com/contactus</u>.

ResultsPlus

Giving you insight to inform next steps

ResultsPlus is Pearson's free online service giving instant and detailed analysis of your students' exam results.

- See students' scores for every exam question.
- Understand how your students' performance compares with class and national averages.
- Identify potential topics, skills and types of question where students may need to develop their learning further.

For more information on ResultsPlus, or to log in, visit <u>www.edexcel.com/resultsplus</u>. Your exams officer will be able to set up your ResultsPlus account in minutes via Edexcel Online.

Pearson: helping people progress, everywhere

Pearson aspires to be the world's leading learning company. Our aim is to help everyone progress in their lives through education. We believe in every kind of learning, for all kinds of people, wherever they are in the world. We've been involved in education for over 150 years, and by working across 70 countries, in 100 languages, we have built an international reputation for our commitment to high standards and raising achievement through innovation in education. Find out more about how we can help you and your students at: www.pearson.com/uk.

June 2022

Publications Code 1CH0_1H_2206_ER

All the material in this publication is copyright

© Pearson Education Ltd 2022

Introduction

Paper 1CH0_1H is the first of two papers that make up the GCSE Chemistry (Higher tier). Questions 2, 3 (apart from 3(c)) and 4 were common with the foundation tier 1F paper, and six questions that assessed Topics 1, 2, 3 and 4 of the specification formed the GCSE Combined Science (Chemistry) higher tier paper, 1SC0_1CH. This paper assessed Topics 1, 2, 3, 4 and 5 of the specification.

This was the first time that GCSE Chemistry was taken under normal conditions since June 2019, although candidates and schools had access to the Advance Information which gave information about which topics were and were not being assessed. This Advance Information also listed the core practicals that were also being assessed. Marking took place as usual and grade boundaries were set under the guidance of OFQUAL so the standards would be somewhere between those of 2019 and 2021.

Question 1 (a)

Most of the candidates just gave the simple answer of the bulb becoming dim over a long period, with only a minority adding that the bulb would eventually go out, which was the second mark for this item. A few did start their answer with the bulb shining bright to start with and picked up the second mark by stating that the bulb would dim over time. Most of the candidates thought there was more to this than simply describing what happened to the bulb and they went on to try to explain why the bulb became dimmer; however, there was no credit for that. The question specifically asked the candidate to describe what happened to the bulb rather than explain what happened to the bulb over a long period of time.

Describe what will happen to the brightness of the light bulb over a long period of time.

(2)brighter as th It will get are in IONS zuna the moc PAIRS can conduct



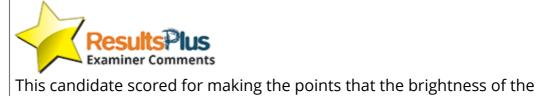
The idea here was seen in a sizeable number of candidates' answers. 'It will get brighter' means the current will increase, which isn't the case.

This scored 0.

Describe what will happen to the brightness of the light bulb over a long period of time.

The brightness of the lamp will get decrease over time at the coppu electrode will even heally run out and the lamp will not work anymore as voltage deveater. and stops.

(2)

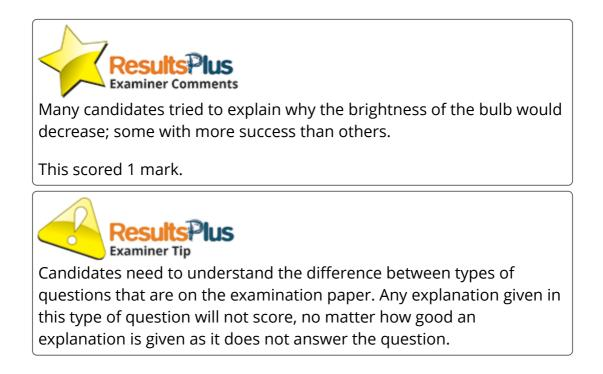


bulb will decrease and will eventually go out.

2 marks scored

Describe what will happen to the brightness of the light bulb over a long period of time.

(2)would there get dimmer because then would a slower you or anions and cations carry It be charge. H



Question 1 (d)

This question was designed to show if candidates could draw the irregular arrangement of metal atoms present in an alloy. They were provided with the information that the zinc atoms were slightly larger than the copper atoms, but many did not read this or chose to ignore this. They were also told that the alloy in this question (one type of brass) contained 70% copper, another piece of information many did not read. There were a significant number of candidates whose diagrams resembled alternating layers of the two metal atoms, so not irregular and containing an equal number of copper and zinc atoms. Again, many drew diagrams that were difficult to credit, since all the circles were either of a similar size or completely random with labels to distinguish the two metals' atoms. But overall, about half the candidates managed to score 1 mark for their diagram. It would be good to see candidates having some experience of drawing structures like this to represent states of matter, and in this case an alloy.

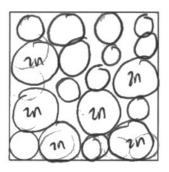
(d) Brass is an alloy of copper and zinc. One type of brass contains 70% copper.

Zinc atoms are slightly larger than copper atoms.

Draw a labelled diagram in the box to show the arrangement of copper and zinc atoms in this alloy.

Use the circle in the box as a guide to the size of a copper atom.

(2)






The copper atoms are not labelled and appear to be all different sizes, however it is clear they are copper as the zinc has been labelled. They only had to label copper or zinc, not both to show the difference. Copper and zinc are found in a 12:6 ratio which was close enough to 7:3 so the second marking point can be achieved.

This scored 2 marks

Use the circle in the box as a guide to the size of a copper atom.

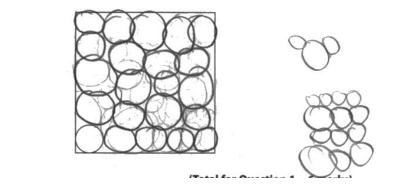


Results Plus Examiner Comments

The candidate had labelled the individual zinc and copper atoms. The atoms are shown close together and are of different sizes, therefore the first marking point can be achieved. The ratio drawn is 15:6 copper to zinc so was acceptable for the 2nd mark point.

2 marks

Use the circle in the box as a guide to the size of a copper atom.



(2)



Examiners saw many answers like this. It wasn't clear which circles represented copper atoms and which represented zinc atoms.

This scored 0 marks.



Simple shading or somehow indicating the difference between the copper and zinc atoms might have helped for this candidate to score full marks.

Question 2 (b)(i)

Nearly 90% of the candidates gave the answer of burette or pipette. Non-scoring answers that were given included measuring cylinder, beaker and 'titration tube'.

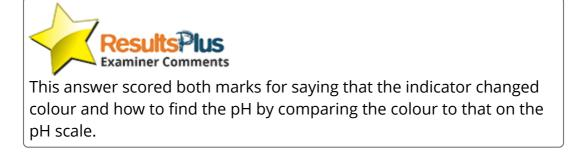
Question 2 (b)(ii)

Candidates were asked to describe how the pH of a mixture could be determined, but although a good number did start by stating that they should look at the colour produced, not so many then said that they should compare the colour obtained with a pH chart to determine the pH of the mixture. As an alternative approach, as seen by many candidates, they could state that the colour changed to, say, red if it was acidic, but they still needed to compare that colour to the pH chart to find the actual pH. Many candidates here just listed the colours.

(ii) Describe how the <u>pH of the mixture</u> is determined <u>when a drop</u> of it is placed on the universal indicator paper.

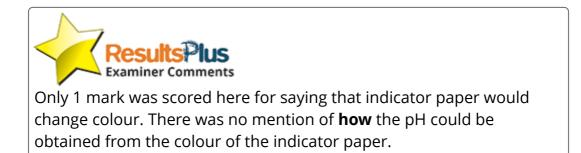
(2)

The colour of the paper once the indicator is put on the mixture should be compared to a pt scale in orde So that the ph of the solution can be read from the ph scale giving the pti of the mixture.



(ii) Describe how the pH of the mixture is determined when a drop of it is placed on the universal indicator paper.

(2) The universal indicator paper will change colour to be show the pH. Each colour correlater to adifferent pH eq. d ark 180 be neutral prinari 19910

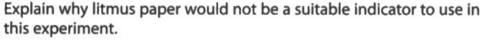


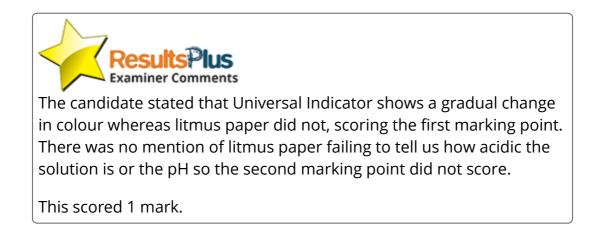
Question 2 (b)(iii)

Most candidates appreciated that litmus could only be used to show if a solution was acidic or alkaline (with many getting the specific colours correct), but not so many stated that litmus could not be used to show **how** acidic or **how** alkaline the solution was. An alternative approach, still creditworthy, was where candidates said that litmus only showed two colours or did not show a range of colours (as for Universal Indicator), so litmus would not give the pH (for the second mark). This question did show that many candidates think that pH can be found using litmus paper.

(iii) In the method, universal indicator paper is used to determine the pH.

this experiment. (2) Because it does not show a groaver change using litmus paper - there is any a colour change when all of the substance is neutroused, while units





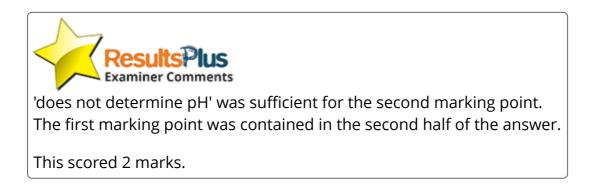
roduo

shows t

(iii) In the method, universal indicator paper is used to determine the pH.

Explain why litmus paper would not be a suitable indicator to use in this experiment.

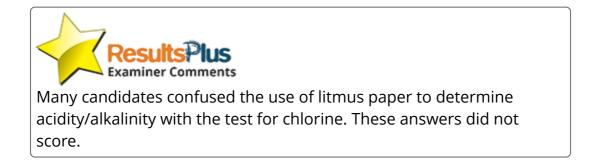
Litmus paper does not determine DH, it only determines if a solution is alkali or acidic.



(iii) In the method, universal indicator paper is used to determine the pH.

Explain why litmus paper would not be a suitable indicator to use in this experiment.

Monus paper reacts with cheane so whing						
	بر	would	determe	F chic	me 4	present not
	pe	PH	of the	solution.		

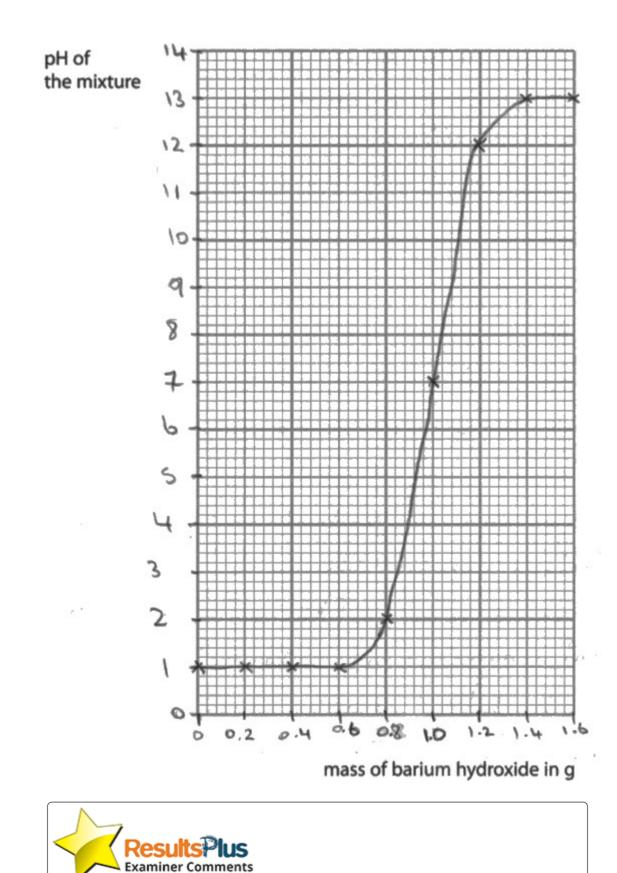


(2)

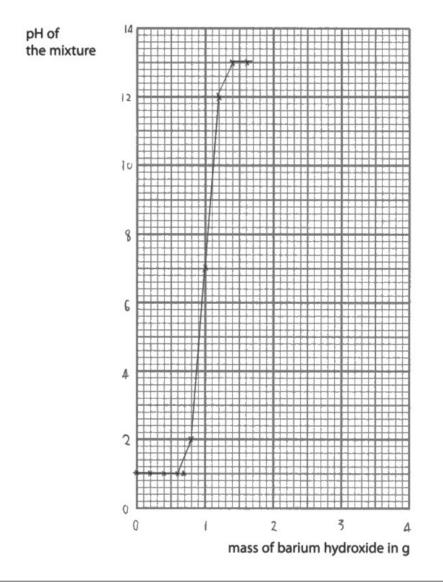
(2)

Question 2 (b)(iv)

This was a very straightforward graph for the candidates to plot with the overwhelming majority scoring all 3 marks, but there were still some who had difficulty in producing linear scales, plotting the points precisely, or ensuring that the plotted points occupied more than half the grid provided. The best-fit curve was not asked for, as this was an overlap question with the Foundation tier, and it was thought that would penalise many candidates at that level as they were less likely to have seen a graph of that shape. Examiners would find it much easier to check for accuracy of plotted points if a cross were to be used rather than just a dot.



This was a high scoring question on this paper. It was straightforward for candidates to achieve all three marks.





This graph scored for all points being plotted correctly. However it did not score for the first marking point since the plotted points did not cover at least half the grid in the horizontal direction.



When plotting graphs on examination papers, grids are provided that allow candidates to select a suitable scale. Plotted points should also cover more than half the grid in both directions.

Question 3 (a)(ii)

There were many good answers seen here explaining why the metal magnesium could conduct electricity, but the compound magnesium carbonate could not. Some candidates tried using 'charged particles' in their answer, but this term was not credited as it was not clear whether they meant ions or electrons. So, we were looking for ions in solid magnesium carbonate being unable to move and delocalised electrons in magnesium able to move that explained the difference in conductivity. Some thought that it was the presence of 'carbonate' that stopped the compound from conducting an electric current. Several candidates thought that delocalised electrons in magnesium a quarter of the candidates scored full marks here.

(ii) Explain why solid magnesium carbonate cannot conduct electricity but solid magnesium can.

(3)can conduct electricity urry a charge. Maan rity as there ar



This answer has said that magnesium contains free electrons but has not said these electrons can move. The point about magnesium carbonate having no free electrons to explain why it does not conduct was given a mark.

This scored 2 marks.



Avoid the use of 'charged particles'. In some situations this term is ambiguous as it would cover both ions and electrons. (ii) Explain why solid magnesium carbonate cannot conduct electricity but solid magnesium can.

Because magnesium carbonate is an lonic compound and lonic compounds cannot conduct electricity when solid due to a lack of free-flowing long. solid Magnesium can conduct e lectricity because it is armetal.

(3)



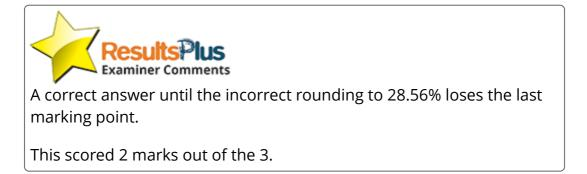
This scored just the 1 mark for the reason why solid magnesium carbonate cannot conduct electricity.

Question 3 (b)

In this calculation, the first mark was for calculating the relative formula mass of MgCO₃. Although most achieved that, errors seen at this stage were carried through with the rest of the calculation. At this point the most common error seen was to calculate the relative formula mass of just the carbonate; that was followed by 24/60 x 100. The other major problem here was seen where candidates approximated their answers. Some incorrectly approximated the answer to 28.5% and this lost them the 3rd mark, but the greater majority scored all 3 marks.

(b) Calculate the percentage by mass of magnesium in magnesium carbonate, MgCO₃.

(relative atomic masses: C = 12.0, 0 = 16.0, Mg = 24.0) 1 Mg 1 (3.0 (3) 12 + 3(16) + 24 = 84 $\frac{24}{84} = \frac{2}{7}$ $\frac{2}{7} = 0 - 28.57144$ x(0.0 - 28.6)percentage by mass of magnesium = 28.567.(2dp)

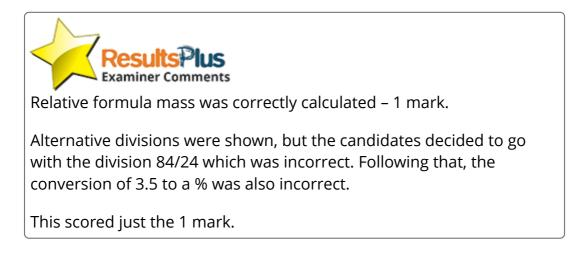


(b) Calculate the percentage by mass of magnesium in magnesium carbonate, MgCO₃. (relative atomic masses: C = 12.0, O = 16.0, Mg = 24.0)

	Ma	c	03	24+12+48=84 24	
	24	12	48	84	
****	*****	,		\$4: 24-3.5	2

percentage by mass of magnesium = 35 %

(3)



Question 3 (c)

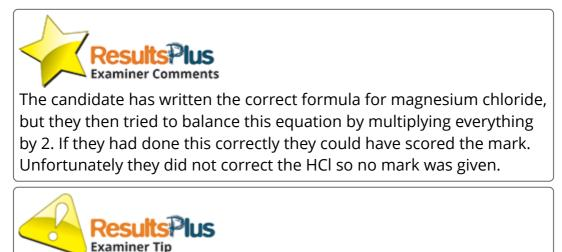
It was disappointing to see that about a third of the candidates could not balance the equation by the inclusion of the formula MgCl₂ for magnesium chloride. Mostly they gave the answer of MgCl, and a sizeable number tried to adjust the numbers in front of the other substances in the equation.

(c) Magnesium carbonate reacts with dilute hydrochloric acid. Water and carbon dioxide are two of the products of the reaction.

Complete the balanced equation for this reaction.

(1)





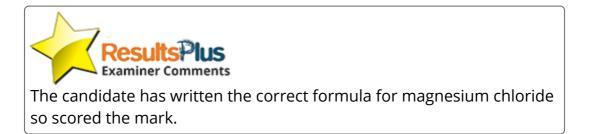
Practice writing and balancing equations.

(c) Magnesium carbonate reacts with dilute hydrochloric acid. Water and carbon dioxide are two of the products of the reaction.

Complete the balanced equation for this reaction.

(1)

 $MgCO_3 + 2HCl \rightarrow MgCO_2 + H_2O + CO_2$



Question 4 (a)(i)

Most candidates could state what was meant by the term 'actual' yield, but the main difficulty was seen with theoretical yield. We were not crediting 'predicted' or 'expected' without an indication of why it would be 'predicted' or 'expected' – ie by calculation. Many candidates just twisted around what was contained in the question to produce their answer, eg actual yield – the yield that was actually obtained. We were looking for understanding of these terms. Another common error was seen when candidates referred to reactants rather than products when explaining the terms.

(i) State the meanings of the terms actual yield and theoretical yield.

actual yield	
How much mass of product was actually p	roduced
during the reaction	
theoretical yield	
How much mass of product we predicted	would
be formed during the reaction	

(2)



1 mark was given for the meaning of the term 'Actual yield', but many candidates struggled to explain the meaning of 'Theoretical yield'. '... mass of product we predicted ...' alone was not enough – ideally it needed to be backed up as '... mass of product predicted by calculation ...'.

This answer scored 1 mark.

(i) State the meanings of the terms **actual yield** and **theoretical yield**.

actual yield a theoretical yield



Many candidates struggled to avoid the use of 'yield' in their answers, but this example showed that the candidate clearly understood the difference between the two terms.

This scored 2 marks.

(2)

Question 4 (a)(ii)

This calculation was correctly performed by almost all candidates. There were a few that subtracted the actual yield (8.07 g) from the theoretical value (53.80 g) and used that number as the theoretical yield; it was not clear why this was done.

(ii) Use the information in Figure 3 to calculate the percentage yield of ethanol in this experiment.

(2) x 100 = 15% 8.07 percentage yield = 15%This was a very straightforward calculation. This answer scored 2 marks.

(ii) Use the information in Figure 3 to calculate the percentage yield of ethanol in this experiment.

$$\frac{45.73}{53.80} = 0.85 \times 100 = 85\%$$

percentage yield = 85

(2)



Examiners reported seeing this first line on the calculation by several candidates and it wasn't clear why that step was being taken. The equation for the calculation was given, so it was a simple task just to substitute the actual and theoretical yields into the equation to obtain the final answer.

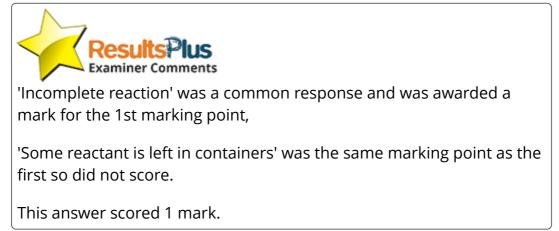
This answer did not score the 1st mark, but did score the second mark for converting the fraction used into a percentage value.

Question 4 (a)(iii)

Why the actual yield is less than the theoretical was answered well by many candidates, with most giving the answers of incomplete reaction (or not all reactants used up) and stating that some product was lost in a process used to separate out the product. There were some instances of careless use of language examples included 'not all the product was used up' and 'some reactant was lost when extracting it'. We didn't credit any self-deprecating answers such as spillages.

(iii) State **two** reasons why the actual yield of a reaction is usually less than the theoretical yield.

(2)Incomplete reaction, ured. 2 some reactants is left in containers and NOT



(iii) State **two** reasons why the actual yield of a reaction is usually less than the theoretical yield.

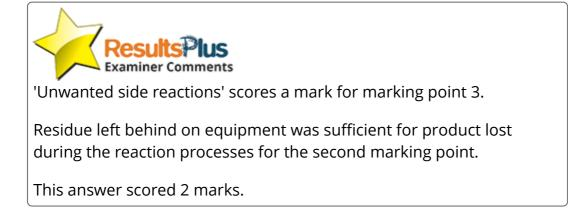
(2)

1 These may be impurishes that didn't eact reactants 2 The exact amount, may not have been neasured prope No credit was given for answers in terms of human error, such as 'not measured correctly' or 'spilt something'. The first point about impurities present that didn't react was credited with a mark. This answer scored 1 mark.

(iii) State two reasons why the actual yield of a reaction is usually less than the theoretical yield.

1 Unwanted side reactions

2 Residue left on equiptment



Question 4 (b)(i)

This calculation was a little more troublesome than first thought. There were several places where candidates made errors. These included adding up the relative formula masses for all the substances and using that as the denominator in the calculation, adding together just the formula masses of the products (46+44) and using that as the denominator, missing out that 4 moles of ethanol were produced, and not approximating the answer to the required 2 significant figures as asked for in the question. There were some misunderstandings seen where a few candidates gave the answer as '51.11% (to 2 sig figs)' so mistaking decimal places with significant figures. Despite all that, almost half of the candidates scored full marks.

(b) The balanced equation for the fermentation of sucrose is

$$C_{12}H_{22}O_{11} + H_2O \rightarrow 4C_2H_5OH + 4CO_2$$

(i) Calculate the atom economy of this reaction to produce ethanol.

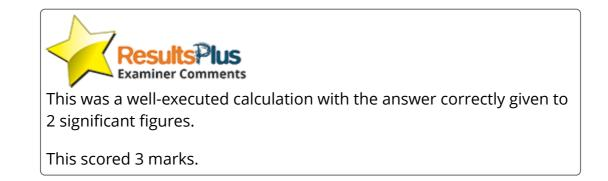
Give your answer to two significant figures.

(relative formula masses: $C_{12}H_{22}O_{11} = 342$, $H_2O = 18$, $C_2H_5OH = 46$, $CO_2 = 44$)

$4C_{2}H_{5}OH = 46$		$4co_2 = 4 \times 44 = 176$
184	+ 184	x 100 = 51-1 1 = 51 % (2 sf)
184+1	76 360	

atom economy = 51 %

(3)



(b) The balanced equation for the fermentation of sucrose is

$$C_{12}H_{22}O_{11} + H_2O \rightarrow 4C_2H_5OH + 4CO_2$$

(i) Calculate the atom economy of this reaction to produce ethanol.

Give your answer to two significant figures.

(relative formula masses: $C_{12}H_{22}O_{11} = 342$, $H_2O = 18$, $C_2H_5OH = 46$, $CO_2 = 44$)

(3)

$$\frac{46}{46 + 44} \times 100 = 51.11$$

atom economy = 51.11 %



The atom economy here has been calculated by taking the relative formula mass of the product ethanol and dividing by the sum of the relative formula masses of both products and converting it into a percentage. This was correct up to that point, but this lost the final mark as the answer was not given to 2 significant figures. (b) The balanced equation for the fermentation of sucrose is

$$\equiv C_{12}H_{22}O_{11} + H_2O \rightarrow 4C_2H_5OH + 4CO_2$$

- (i) Calculate the atom economy of this reaction to produce ethanol.
 - Give your answer to two significant figures. (relative formula masses: $C_{12}H_{22}O_{11} = 342$, $H_2O = 18$, $C_2H_5OH = 46$, $CO_2 = 44$) (3)

	360+46+44=	450 342 ×100=	767.
2(12+18=24)	0 14411=90	46 ×100 = 51:12	517
342 342 ×	100 = 00	-10	
ZP 360	457		

atom economy =

.%



This candidate has offered 3 different calculations – the middle one is correct, but since the candidate is offering a list of calculations with at least one incorrect one, so this does not score any marks. Had the answer of 51% appeared on the answer line, then 3 marks would have been awarded as it would be clear which the candidate was choosing as the correct calculation.

Results Plus

Examiners do not choose the best answer from a list of possible ones that may be produced.

Question 4 (b)(ii)

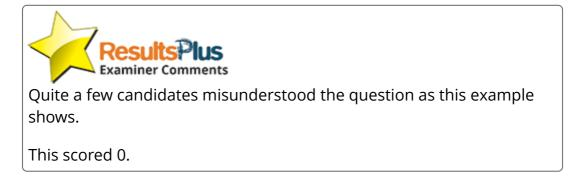
The more astute candidates realised that if the carbon dioxide was then used to make fizzy drinks, it became a useful product in addition to the ethanol, so that meant the atom economy increased; many did correctly point out that it increased to 100%. However, a sizeable number thought that question was asking about the atom economy of just carbon dioxide and not in combination with ethanol.

(ii) Explain the effect on the atom economy of this reaction if the carbon dioxide produced was used to make fizzy drinks.

(2)

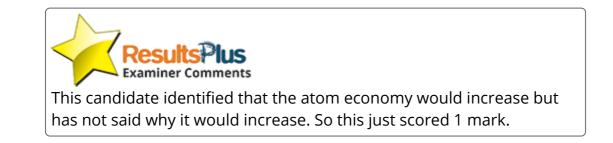
(2)

11 would not have changed as you are brying combon dioxido 50 eannol pioduce MOG



(ii) Explain the effect on the atom economy of this reaction if the carbon dioxide produced was used to make fizzy drinks.

The	atimu	econy	ward	Increa	Se	because	the
		desued					
	hype		-		****	`	



(ii) Explain the effect on the atom economy of this reaction if the carbon dioxide produced was used to make fizzy drinks.

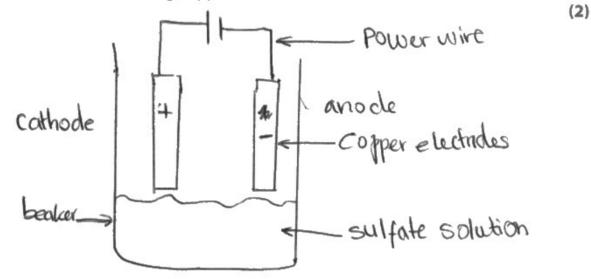
The stom economy would become 100% because all the products would be desired

Most candidates had realised that with carbon dioxide being used to make fizzy drinks, both products would then be useful, and as this candidate pointed out, it would rise to 100%. This answer scored 2 marks.

Question 5 (a)

This question asked for a fairly straightforward diagram of a cell that could be used to electrolyse copper sulfate solution using copper electrodes. For some candidates, labelling seems to be optional even though it was asked for. However the majority of the candidates could produce a diagram that deserved full marks. The most common errors here included not having the electrodes in the electrolyte, the electrodes connected to one outlet from a power pack and an electrolysis cell without a power source.

- 5 When copper sulfate solution is electrolysed using copper electrodes, the mass of each electrode changes.
 - (a) Draw a labelled diagram to show the apparatus that can be used to electrolyse copper sulfate solution using copper electrodes.





Electrodes, which here were labelled the wrong way round, had to go into the electrolyte to score the 1st mark otherwise it would not work.

Electrodes connected to power supply scored the 2nd mark.

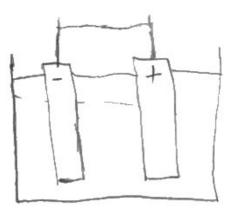
This scored just the second mark only.



It would be useful if candidates had opportunities to practice drawing apparatus that could be used for experimental work.

- 5 When copper sulfate solution is electrolysed using copper electrodes, the mass of each electrode changes.
 - (a) Draw a labelled diagram to show the apparatus that can be used to electrolyse copper sulfate solution using copper electrodes.

(2)





The candidate has drawn two electrodes in an electrolyte for the 1st marking point.

No power supply has been drawn, so the 2nd marking point could not be given. This diagram contained no labels. So even if it included a power supply, it couldn't score full marks.

This scored 1 mark.

Question 5 (b)

Many candidates understood the need to clean the electrodes using emery paper (or similar) to remove surface oxides or other material that could hinder efficient electrolysis of the copper sulfate solution. However, for some the extent of electrode preparation extended to just labelling them as anode and cathode. Some misunderstood the question and described how to treat the electrodes AFTER electrolysis by washing with distilled water and drying before finding their mass. Overall, many did not score on this question.

(b) Before the electrolysis is carried out, the mass of each electrode is determined.

Explain what should be done to the copper electrodes before their masses are determined.

They should be cleaned by and washing of with distilled surprice to obtain ich alcohol. This accurate mass as it remains



This is a great answer – it's made the point about using an abrasive material on the surface of the electrode and why it should be done – to remove any oxidised copper.

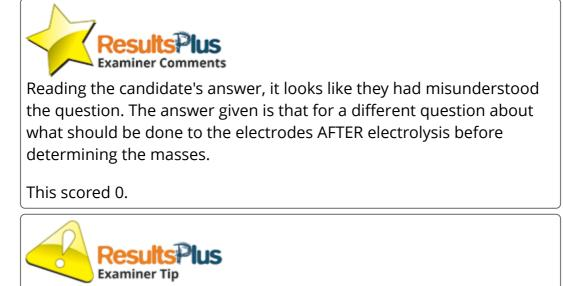
This scored 2 marks.

(2)

(b) Before the electrolysis is carried out, the mass of each electrode is determined.

Explain what should be done to the copper electrodes before their masses are determined.

They shall be lived so had any using solution doesn't attack their num the man masured.



Candidates should read the whole question and not just the command line.

Question 5 (c)(i)

For full marks, candidates needed to explain why there was a mass loss at the anode – copper atoms from the anode being oxidised (and going into the solution); why there was a mass increase at the electrode – copper ions that have moved through the solution being reduced at the cathode by accepting electrons. Most candidates made a good attempt at this question, but often their answers lacked some detail that resulted in not being able to obtain full marks. Often the point about the cations moving through the solution to the cathode was missing. Other errors included writing about anions being oxidised at the anode which caused the mass loss; some thought it was the anode mass loss which was due to electrons lost and cathode mass gain due to electrons gained. The more able students offered half equations for what happened at the electrodes, which generally were well written.

(i) Explain, in terms of ions, the changes in mass of the two electrodes shown in the results in Figure 4.

neutron (3)
Anode - the anode is the site of Oxidation where is 1805e electrons to
form cations, these positively changed cartions are altracted to the negotive cathode as opposites attract. 2CU -> Cu ²⁺ + 2e ^{-, reducid}
the negotive cathode as opposites attract. 2CU -> Cu2+ + 2e itsma
Calhode - Positive copper ions are attracted to the negative cathode. Once
in contact, the ions are reduced and therefore gain electrons to
form neutral copper atoms which bond to the coth ode increasing its mass. Cuit + 2e -> 2Cu



This answer had everything detailed at both electrodes as well as the movement of the cations through the solution to the cathode.

This answer scored on all three marking points.

(i) Explain, in terms of ions, the changes in mass of the two electrodes shown in the results in Figure 4.

lost mass RR The anode bein use coppe aton Cu2+ the create o 10 ions in ele we then e ions 25 att were red They P Cl 0 5 on 20 C

(3)



This was another good answer explaining what happened to the anode, in the solution and at the cathode. The use of half equations in this type of question does help the candidate to explain things.

This scored 3 marks.

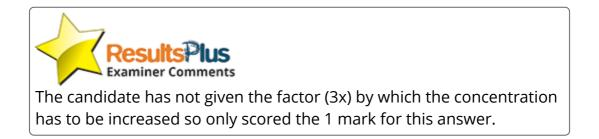
Question 5 (c)(ii)

Most candidates suggested just increasing the current or increasing the concentration of the copper sulfate solution and scored just 1 mark. However, the more able candidates saw the significance of the increase of mass as 2.34 g being 3 times the increase of the change in mass of the cathode, and these candidates scored full marks on this item with answers such as 'Use three times the current', or similar.

(ii) The electrolysis was repeated using another pair of copper electrodes of the same masses.

Explain a change that could be made to the electrolysis experiment to cause the mass of the cathode to increase by 2.34 g in 10 minutes.

	M	aKe	the	concentr	ation	of	the	copper
Sulta	te	Sulvit	ion	Stronger	8.	Hat	He	reactions
hap	per	9	NioKe	<u> </u>		2411445559888888444414155		******

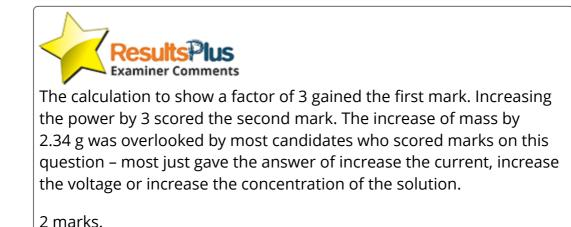


(2)

(ii) The electrolysis was repeated using another pair of copper electrodes of the same masses.

Explain a change that could be made to the electrolysis experiment to cause the mass of the cathode to increase by 2.34 g in 10 minutes.

(2) 2.34-0.78=3 Increase the power 3 fines



41 GCSE Chemistry 1CH0 1H

Question 6 (a)

The greater majority of the candidates knew that aluminium is higher in the reactivity series and most of those went on to state that either aluminium needed a large amount of energy to extract it or that it could not be displaced by carbon. Another way candidates scored marks was to go down the route of aluminium being more reactive than carbon, but those who chose to say that aluminium was more reactive than hydrogen or a metal such as copper did not score as they were not appreciating why electrolysis was needed in the extraction process.

(a) Aluminium is extracted from its ore by electrolysis.

Explain why this method is used to extract aluminium from its ore.

Electrolysts 23 used , as alumitation to more
heactive than copper therefore reduction cannot
be used the those case. Copper cannot make
alummum lose exygen.



Several candidates spoilt their answers as in this example where they wrote about aluminium being more reactive than copper as a reason for electrolysis to be used to extract aluminium. Unfortunately this did not score as it did not explain the need for electrolysis. (2)

(a) Aluminium is extracted from its ore by electrolysis.

Explain why this method is used to extract aluminium from its ore.

(2) Aluminium is more reachive than carbon so cannot electricity and be & seperated from its one by us hotead Gluminium Must one al - High mants of bergy is the 11 Maltive bots Very extract aluminium from its ore.



Aluminium is more reactive than carbon (or above carbon in the reactivity series) allowed for 1st mark as an alternative for the point about aluminium being very reactive. Mention of high amounts of energy needed scored the second mark. The answer went on to explain that aluminium cannot be displaced by carbon – this was an alternative acceptable answer for the second mark but this had already been scored.

2 marks

Question 6 (b)(i)

Most candidates scored a mark for knowing that a redox reaction involved oxidation and reduction; sometimes this was seen when they stated what was oxidised and what was reduced in the reaction. Although most knew that magnesium was oxidised in the reaction when it lost 2 electrons. To get the mark for identifying the reduction part of the reaction, candidates needed to state that it was the titanium ion or Ti⁴⁺. Titanium alone here was not enough given that titanium was a product of the reaction. A significant number attempted this question by describing the redox as loss and gain of chlorine.

(b) (i) One step in the extraction of titanium metal involves the displacement reaction between titanium chloride, TiCl₄, and magnesium.

 $TiCl_4 + 2Mg \rightarrow Ti + 2MgCl_2$

This equation can be simplified as

 $Ti^{4+} + 2Mg \rightarrow Ti + 2Mg^{2+}$

Explain why this displacement reaction can be described as a redox reaction.

magnesich titantum



This answer explained that a redox reaction involved both oxidation and reduction which scored the first mark. Although the candidate had not specified titanium ions being reduced in the 2nd line, this was clarified by the second half equation and that together with the explanation about magnesium scored the other two marks.

This scored 3 marks.

(b) (i) One step in the extraction of titanium metal involves the displacement reaction between titanium chloride, TiCl₄, and magnesium.

 $TiCl_4 + 2Mg \rightarrow Ti + 2MgCl_2$

This equation can be simplified as

 $Ti^{4+} + 2Mg \rightarrow Ti + 2Mg^{2+}$ OILRIG

Explain why this displacement reaction can be described as a redox reaction.

(3)

As there has been both reduction and gaining g electrons. The magnesium has been reduced because it has gained 2+ ions but the titanium has been oxidised as it have has lost electrons.

Results Plus Examiner Comments

Mention of reduction and oxidation here scored the first mark. Many candidates confused what was going on in the ionic equation with the explanation about oxidation and reduction, with many, as here, getting the processes the wrong way round.

So, this answer scored just 1 mark for reduction and oxidation both taking place.

Question 6 (c)

Although most candidates gave the disadvantage of phytoextraction as being slow or it took a long time to grow the plants, many answered this by saying that when burning the plants, carbon dioxide was evolved without taking into consideration that carbon dioxide was taken in by the plants when they were growing. A significant number of candidates still do not read questions carefully as was seen by those who just stated that it could be used to extract metals from low-grade ores, which appeared in the stem of the question and is not a disadvantage of the process.

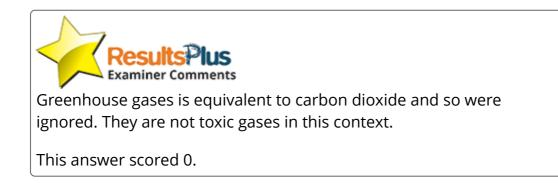
(c) Phytoextraction is an alternative biological method that can be used to extract metals from very low-grade ores.

Give one disadvantage of phytoextraction as a method of extraction of metals.

(1)

the plant was to be burned to release the

esubracted metal and this can release green house gases

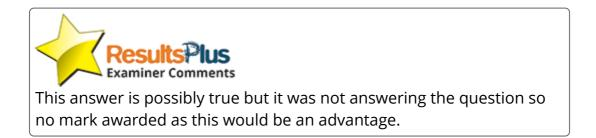


(c) Phytoextraction is an alternative biological method that can be used to extract metals from very low-grade ores.

Give one disadvantage of phytoextraction as a method of extraction of metals.

(1)

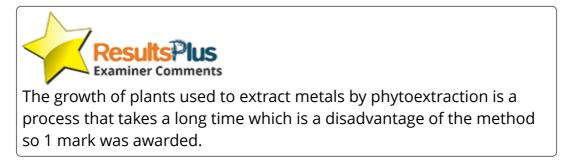
It allows effection + extraction of low grade ons



(c) Phytoextraction is an alternative biological method that can be used to extract metals from very low-grade ores.

Give one disadvantage of phytoextraction as a method of extraction of metals.

(1)It takes longer than the other methods of extraction



Question 6 (d)

Many candidates do find trying to describe a simple method quite difficult, with just half the candidates scoring at least one mark. Here we were looking for methods such as heating with carbon to obtain the copper from copper oxide. Some suggested using a more reactive metal, which was fine but omitted to say how the copper would be separated from the other metal oxide. However, most candidates opted for just heating the copper oxide alone to obtain the copper. Another error frequently seen was trying to dissolve the copper oxide in water and electrolysing the solution.

(d) Copper is low down in the reactivity series and can be obtained from copper oxide.

Devise a simple method to obtain a sample of copper from copper oxide in the laboratory.

(2) dux



1 mark was awarded for the copper oxide and carbon together. The 2nd mark was not awarded as 'combust' is not the same as heat strongly. We were looking for the heating of the copper oxide with carbon in this situation.

1 mark awarded overall.

(d) Copper is low down in the reactivity series and can be obtained from copper oxide.

Devise a simple method to obtain a sample of copper from copper oxide in the laboratory.

(2)The copper oxide shald be weighed. and A Binsen broner Should be set up with a heat-proof mant under it and a hipsod stand over 17. A mesh sheet should be at an top of the tripod stand. The apper oxide should be placed in a cille (the crucible on the most sheet) and heated with a Bansen burner until Rolly reacted Cand then weighed again.



Heating the copper alone as described in this answer is not sufficient to cause the copper oxide to decompose into its elements.

This scored 0 marks.

 * (d) Copper is low down in the reactivity series and can be obtained from copper oxide.

Devise a simple method to obtain a sample of copper from copper oxide in the laboratory.

Copper oxide can be heated quith unben to reduce copper.
Use a burser burner to heat the copper oxide which with
canban in a consider. The comban will displace compare to form
contain discide and will leave pure copper. Leave the coppur
to cool and allow CO2 to escape to abtuin a pune simple.



Heating the copper oxide with carbon would produce copper and carbon dioxide. The carbon dioxide would dissipate into the atmosphere and not contaminate the copper. So this answer was given 2 marks – for mixing with carbon and 1 for heating the mixture.

(2)

Question 7 (a)

The correct colour change of methyl orange in this titration was not very well known. Of those who had the correct colours, often they were the wrong way round going from orange to yellow.

Question 7 (b)

Overall, the number who complete the balanced equation correctly was quite disappointing. Only a minority could give a correct formula for ammonium sulfate and then balance the equation. The most common formulae given were NH_4SO_4 and $(NH_3)_2SO_4$ (which meant that hydrogen also appeared as a product). Many candidates also added other products to the right hand side; these included SO_2 and H_2O .

- (b) When the ammonia solution was neutralised by the dilute sulfuric acid, a solution of ammonium sulfate was formed.
- Complete the balanced equation for the reaction between ammonia solution and sulfuric acid.

$$H_{3} + H_{2}SO_{4} \rightarrow (NH_{4})SO_{4} = 44144447$$

Results Plus Even though the correct formula for ammonium sulfate was given, the candidate has also written H_2 on the products line, so the first marking point could not be given. (b) When the ammonia solution was neutralised by the dilute sulfuric acid, a solution of ammonium sulfate was formed.

Complete the balanced equation for the reaction between ammonia solution and sulfuric acid.

(2)

Question 7 (c)

It appears that many candidates had not read the opening paragraph to this question. In it they were told that the titration was repeated to obtain a mean volume of acid and that the volumes of the two solutions were measured accurately. Equally there were many candidates that had not understood the first five words of the command line: 'Explain **two** other practical steps ...'. Many answers were seen suggesting that the titration should be repeated or somehow the volumes of the solutions should be measured with a burette / pipette / measuring cylinder to get an accurate volume of a solution. Some also gave three practical steps; in these instances we do not mark 'the best two', but if two are correct and one incorrect, then only one will score. This is standard practice.

(c) The titration was repeated to obtain a mean volume of dilute sulfuric acid required to neutralise the 25.0 cm³ of ammonia solution. The volumes of the two solutions were measured accurately.

Explain **two** other practical steps that should be used in the titration to ensure that an accurate titre volume is obtained.

(4)Ensu P laco 30



When candidates were wanting to add acid drop by drop, we were looking for an indication that it was just near the end point and not through the whole titration. The reason, 'to stop it turning acidic' was fine for the reason. This practical step scored 1 mark.

The candidate has correctly explained why a white tile should be used, and scored 2 marks.

Overall, this scored 3 marks.

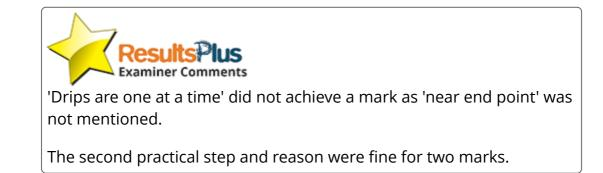
(c) The titration was repeated to obtain a mean volume of dilute sulfuric acid required to neutralise the 25.0 cm³ of ammonia solution. The volumes of the two solutions were measured accurately.

Explain **two** other practical steps that should be used in the titration to ensure that an accurate titre volume is obtained.

1 Use a bull rette so that thed reps our one ata teme and all equal.

(4)

2 Swil he plase opter every dra make geolo colour has COM



Question 7 (d)

In general, candidates do find describing experimental techniques at this level to be challenging. We are required to include the assessment criteria AO3-3 which covers developing experimental procedures. This question was poorly scored overall. Many of the candidates could not describe the basic three steps involved: heating the solution to concentrate it, allowing it to cool and crystallise, and finally drying the crystals in a suitable way. Often answers included that the solution should be heated until all the water had gone, or that the solution should be filtered and the crystals on the filter paper then dried. Such was the way candidates answered this that it was sometimes difficult to see what could score a mark. A significant number of candidates wrote 'use crystallisation' without a basic plan.

(d) The mean volume of <u>dilute sulfuric acid</u> required to neutralise the ammonia solution was determined from the results of the titration.

This volume of dilute sulfuric acid was added to 25.0 cm³ of ammonia solution in a conical flask.

Devise a plan to produce a sample of dry ammonium sulfate from the contents of the conical flask.

(3)Pour the contents of the conical gla into a heat resistant dish and he m llow water to the content into a V a rer ample otal for Question 7 = 11 marks)



This scored 2 marks – 1 for heating the solution and 1 for allowing the now concentrated solution to crystallise.

There were candidates who missed the last point to produce a dry sample; this could be easily done by removing the crystals and then pat drying them with a filter paper.

(d) The mean volume of dilute sulfuric acid required to neutralise the ammonia solution was determined from the results of the titration.

This volume of dilute sulfuric acid was added to 25.0 cm³ of ammonia solution in a conical flask.

Devise a plan to produce a sample of dry ammonium sulfate from the contents of the conical flask.

(3). When the acid has neutralised The solution also formed. water, heat has been Most of Icria Sulfa GMN



This scored just 1 mark for heating the mixture gently until most of the water had evaporated.

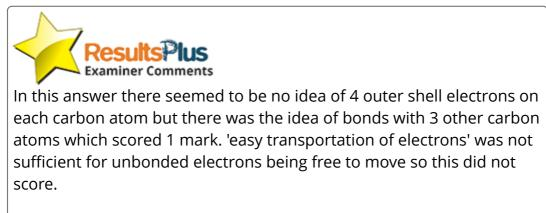
Many candidates seemed to think that the ammonium sulfate was either a solid that could be removed by filtration and then dried, or it somehow precipitated and then could be filtered out and then dried.

Question 8 (b)

A few candidates linked the structure of graphene to a single layer of graphite and gave a good description of the number of bonds each carbon atom forms to then reason why it was a good conductor of electricity. However, several didn't stop there and needlessly wrote about the properties of graphite. The most common marking point seen was for delocalised electrons, the least seen was realising either that there were four electrons available for bonding on each carbon atom or that as a result each carbon atom bonding to three other carbon atoms, there would be one electron remaining unbonded.

Explain why graphene will be a good conductor of an electric current.

(3)

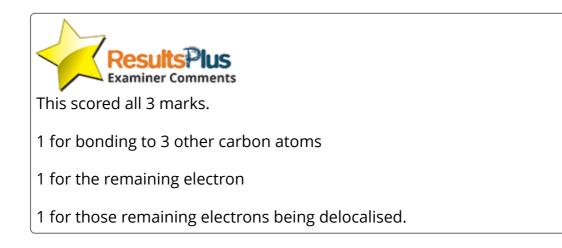


Overall, this scored 1 mark.

Explain why graphene will be a good conductor of an electric current.

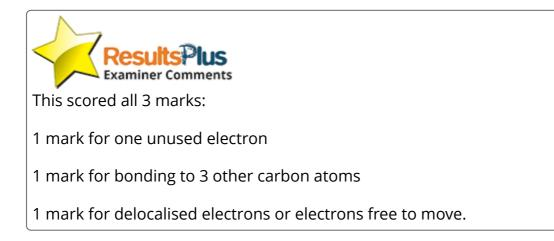
Graph	ene	is	a go		onduct		7 ¢	
electr	icity	ье	cause	each	of	it's	carbon	
bonds	covaienti	Y	bond	to 3	omer	cart	ion	
leaving	one	dei	ocalised	e lee	tron	which	\sim	
is charged		ther	efore	mea	meaning		it can	
conduc	t electr	icity	we		d it	can	Absolb	
the el	ectrical	e	nergy.	*****			11666666774d4d414111666666888888	

(3)



Explain why graphene will be a good conductor of an electric current.

because graphere contains curban alous next and chemically sanced earters wee to any unused electron val moorns here is a speri 11 OL pareled 30 M electron cun del il not e are MOR K and 50 00 Conditate crantice causes ove etecna conduct un



(3)

Question 8 (c)

Nearly half the candidates could either describe the structure type of potassium bromide or the type of bonding and then go on to say that a large amount of energy was needed to break the strong forces between the ions that caused the substance to have a high melting point, so this showed that this link was well understood. However, there was a significant number who spoilt their answer by using such terms as 'molecules of potassium bromide' or 'intermolecular forces between the ions'. A minority did refer to the bonding between the ions as 'covalent'.

Explain why potassium chloride has a high melting point.

chuonde and we held together by very Shong ionie bonds which very shore releatostatic Brees of attraction between oppositely anorgealions acting in all directions meaning it needs lots of energy to break the bands, so requires high temperaturg

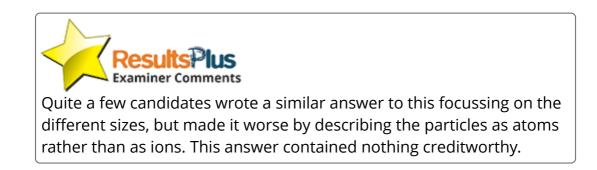
An excellent answer that scored 2 marks. It detailed the structure and type of bonding and then went on to state that a large amount of energy was needed to break the bonds.

Explain why potassium chloride has a high melting point.

(2)

(2)

Pokageiten chloride is a compound with different Siter hard to melt



Explain why potassium chloride has a high melting point.

(2) Pottussim Chloride 15 an Ionic Compound Strang intermolecular forces between ulrich h lars require ct ins, which cm of thermo energy annont to b vern thing. In



The incorrect use of 'intermolecular' stopped the first mark being given. However, the second mark was given for saying that a large amount of energy was needed to break the bonds.

Question 8 (d)

Overall, this 6-mark question performed well, with many candidates showing their knowledge of the models shown by the representation of a methane molecule and a very good distribution of marks was obtained skewed towards the top end. Although most could write in quite good detail about structures A – C, the 3D aspect of structures D and E appeared to be less well known.

Here a level 1 answer just required simple statements about some of the models or a description of one of the models. The molecular formula and dot and cross representations provided a straightforward way for candidates to score marks.

A level 3 answer required candidates to describe most of the models along with their limitations. However, candidates did find identifying limitations to be a more difficult aspect of this question.

Describe what information can be obtained from each representation including the limitations of these representations of methane. (6)



This was a level 2 answer and given 4 marks.

Although all 5 structures had been described, there wasn't any recognition of 2D and 3D structures which limited the description particularly in structures C, D and E. The description didn't give many limitations, so this was a good Level 2 answer.

Describe what information can be obtained from each representation including the limitations of these representations of methane.

(6) CHa shows the components, but not structure, B shows the outer shells, is 21 like SO not are 3P E So mo αα like USES 3 ic innea m CXCe



This was a level 1 answer and given 2 marks.

The description just contained simple statements for most of the structures, but lacked any detail about them or their limitations needed to access the higher levels.

Question 9 (a)(i)

This question was very straightforward and the majority of candidates scored 2 marks. A few had metals W and Y the wrong way round and so only scored 1 mark.

Question 9 (a)(ii)

For most of the candidates this was a very challenging question and tested their ability to interpret the information they were given. In the first part of the question, they were told that metal Y reacted with an excess of dilute hydrochloric acid and all the metal had reacted after three. Here they were told that with an excess of dilute sulfuric acid bubbles formed quickly but soon the reaction stopped and most of the metal remained. Only a few candidates realised that the metal sulfate that formed was coating the metal and prevented further reaction. Most candidates offered the idea of a limiting reactant or that not enough acid was added, or that the acid was too dilute which did not score.

Explain why the reaction between metal **Y** and excess dilute sulfuric acid stopped even though there was solid metal **Y** left.

inrealta Riel Treas futhes



Answers such as this were seen very often. Earlier in Q09, it was established that metal Y was quite reactive as given by the observations of its reaction with dilute hydrochloric acid. This answer didn't really establish why the reaction stopped when there was still some left.

This scored 0 marks.

Explain why the reaction between metal **Y** and excess dilute sulfuric acid stopped even though there was solid metal **Y** left.

(2)

Metal Y is likely to have corned a larger tal sulfate around the metal so that of me the sulfuric acid cannot access the metal an eact. eannot



This candidate referred to the formation of a layer of metal sulfate which was credited for the first mark. 'The sulfuric acid cannot access the metal' is the idea of preventing reaction and scored the second mark.

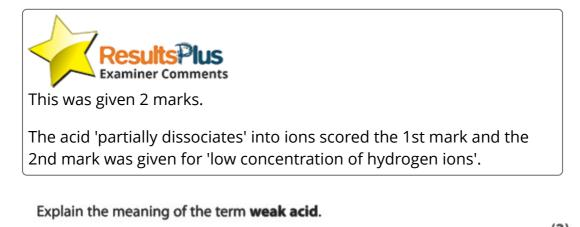
Few candidates had rationalised it in this way. This answer scored 2 marks.

Question 9 (a)(iii)

Many candidates confused the idea of 'weak' with 'dilute', or simply said that a weak acid had a fairly high pH and did not answer the question 'Explain the meaning of the term **weak acid**.'

A good number did mention that the acid was partially or not completely ionised in solution but missed the point about it being an acid which needed some reference to the concentration of H⁺ ions then being lower than expected.

(2) A weak acid only powerially dissociates into ions in when dissolved into water. Meretore there is a low concentration of hydrogen ions.



(2) weak acids are not fully dissociating and have a higher pH than strong acids.



This scored 1 mark.

1 mark was given for the point about the acid 'not fully dissociated'. Many candidates made reference to a higher pH than strong acids but they didn't make it clear that it wasn't down to dilution factors but that fewer H⁺ were present because of the incomplete dissociation of the acid in water.

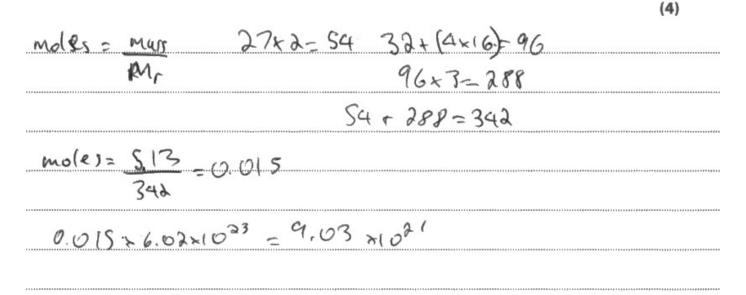
Question 9 (b)

In such a tricky calculation, most candidates were able to score marks. Calculating the relative mass of aluminium sulfate and then calculating the number of moles of that substance was seen on most candidates' work. From this stage, the most popular answer seen was to multiply the number of moles of aluminium sulfate by the Avogadro constant, scoring 3 marks with an answer of 9.03 x 10^{21} , but only a few scored full marks by taking into account that there were 17 atoms combined together in the formula $Al_2(SO_4)_3$.

(b) The formula of aluminium sulfate is $Al_2(SO_4)_3$.

Calculate the total number of atoms that combine to form 5.13 g of aluminium sulfate.

(relative atomic masses: O = 16.0, Al = 27.0, S = 32.0 Avogadro number = 6.02×10^{23})



number of atoms = $\frac{4.03}{403}$



This answer was commonly seen and was given 3 marks:

The first mark was given for the correct calculation of M_r of aluminium sulfate.

The second mark was given for the calculation of the number of moles of aluminium sulfate.

The third mark was given for the multiplication of the number of moles $x 6.02 \times 10^{23}$.

(b) The formula of aluminium sulfate is $Al_2(SO_4)_3$.

Calculate the total number of atoms that combine to form 5.13g of aluminium sulfate.

(relative atomic masses: O = 16.0, Al = 27.0, S = 32.0Avogadro number = 6.02×10^{23})

$$\frac{5.13}{57 + 3(32+4(16))} = 0.015 \text{ mol} \ \sigma_{\xi} Al_{2}(504)_{3}$$

$$\frac{57 + 3(32+4(16))}{0.015 \times (2+3(5))} = 0.265 = atoms in one mol \ \sigma_{\xi} Al_{2}(504)_{3}$$

$$\frac{0.015 \times (2+3(5))}{0.02 \times 10^{23} = 1.5351 \times 10^{23}}$$

number of atoms =
$$1.5351 \times 10^{2^{\circ}}$$

(4)



This scored all 4 marks. The 4th mark here was for the inclusion of the number of atoms (17) that were combined in the formula of aluminium sulfate in the calculation. This calculation also had the bonus of being easy to follow.

(b) The formula of aluminium sulfate is $Al_2(SO_4)_3$. 17 a ten S al highlier

Calculate the total number of atoms that combine to form 5.13 g of aluminium sulfate.

(relative atomic masses: O = 16.0, Al = 27.0, S = 32.0Avogadro number = 6.02×10^{23})

$$\frac{(27 \times 2) + (32 \times 3) + (16 \times 7) = 262 + mass og 1 mole}{\frac{5.13}{252} = 0.01958015267 moles}{252}$$

$$\frac{0.0198 \times A_{VD}gadro = 1.178725191 \times 10^{22} nolecutes}{Answer \times 17 = 2.003882824 \times 10^{23} atoms}{52.004 \times 10^{23}}$$

number of atoms = 2.064×10^{23}

(4)



Sometimes the formula mass had been incorrectly calculated as in this example. Error carried forward in the subsequent steps then resulted in 3 marks being given.

1 mark was given for calculating the number of moles (ECF from $\rm M_{r}$) on the second line.

1 mark was given for number of moles x Avogadro constant on the 3rd line (ECF)

1 mark was given multiplying the number of 'molecules' x number of atoms in the formula of the compound (ECF from Mr). We ignored the use of 'molecules' on the 3rd line as this erroneous term did not interfere with the calculation.

Question 9 (c)

It was pleasing to see how well many candidates tackled this question to conclude that Equation 2 represented the reaction that was taking place. There was no single method of calculation, but several ways of dealing with the calculation were seen. The most obvious was to calculate the number of moles of each element and then obtain the simplest whole number ration which then showed Equation 2. The other common way seen was to use the mass of iron to calculate the mass of lead produced using at least one of the reaction equations to show that it was Equation 2. Just stating Equation 2 without any justification scored no marks.

(c) Iron is more reactive than lead. Iron reacts with lead nitrate solution to form solid lead. Two possible balanced equations for the reaction are Equation 1 Fe + Pb(NO₃)₂ \rightarrow Fe(NO₃)₂ + Pb

Equation 1 Fe + $PD(NO_3)_2 \rightarrow Pe(NO_3)_2 + Pb$ Equation 2 2Fe + $3Pb(NO_3)_2 \rightarrow 2Fe(NO_3)_3 + 3Pb$

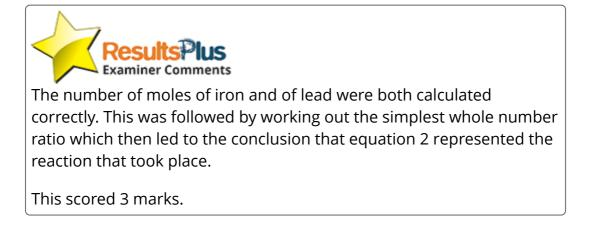
In one experiment, it was found that 4.48 g of iron reacted with excess lead nitrate solution to form 24.84 g of lead.

Carry out a calculation, using the information above, to show which equation represents the reaction taking place.

(relative atomic masses: Fe = 56.0, Pb = 207)

 $\frac{4.48 - 56 = 0.08 \text{ mol}}{0.08 : 0.12} = 2:3$ Reaction 2 is taking place because the motors of 2 moles of iron are
reacting to form 3 moles of lead.

(3)



(c) Iron is more reactive than lead.

Iron reacts with lead nitrate solution to form solid lead. Two possible balanced equations for the reaction are

Equation 1 Fe + Pb(NO₃)₂ \rightarrow Fe(NO₃)₂ + Pb Equation 2 2Fe + 3Pb(NO₃)₂ \rightarrow 2Fe(NO₃)₃ + 3Pb

In one experiment, it was found that 4.48 g of iron reacted with excess lead nitrate solution to form 24.84 g of lead.

Carry out a calculation, using the information above, to show which equation represents the reaction taking place.

(relative atomic masses: Fe = 56.0, Pb = 207)

4.48 =0.08 => 0.12molPh n = M= 0.08 0.08 mol Ph $0.12 \times 207 = 24.849$ 0.08×207=16.56. REMXN=" Therefore it is equation 2



In this approach, the candidate had used both equations to calculate the mass of lead produced from 4.48 g of iron. From this the candidate could see that equation 2 was the one representing the reaction taking place.

This too scored 3 marks.

(c) Iron is more reactive than lead.

Iron reacts with lead nitrate solution to form solid lead. Two possible balanced equations for the reaction are

Equation 1 Fe + Pb(NO₃)₂ \rightarrow Fe(NO₃)₂ + Pb Equation 2 2Fe + 3Pb(NO₃)₂ \rightarrow 2Fe(NO₃)₃ + 3Pb

(relative atomic masses: Fe = 56.0, Pb = 207)

In one experiment, it was found that 4.48 g of iron reacted with excess lead nitrate solution to form 24.84 g of lead.

Carry out a calculation, using the information above, to show which equation represents the reaction taking place.

(3) 2(56) 3/207 3(207) 56+207 -> 56+207 2166 112 621 621 -7 263 lia t + -) 263 33 4.48 mast 2 0.04 56 = 0.09 0-04 24.84 (Total for Question 9 = 13 marks) 0-12 ε Equation 0-08+ 0-12 0.04 2 208 0.09 1:1.5 X



Here the candidate carried out 2 calculations – 1 based on equation 1 and the other based on equation 2. In this case the number of moles of each metal was calculated based on its relative atomic mass and the number of it shown in the equation.

The candidate ruled out equation 1. They could have stopped here and still scored full marks. However, it looks like they decided to check their work. They have multiplied the relative atomic mass of iron by 2 and multiplied the relative atomic mass of lead by 3 and calculated number of moles based on these correctly as 0.04 and 0.04 from equation 2. Therefore it was equation 2. This showed there was more than one method they can use to determine the stoichiometric equation for a reaction.

This answer also scored 3 marks.

Question 10 (a)(i)

About a quarter of the candidates understood what was meant by 'dynamic' in dynamic equilibrium. Some just described a reversible reaction by saying dynamic meant it the reaction went both ways. However, several candidates just gave a general meaning of the word dynamic which didn't score the mark.

10 When hydrogen is removed from an alkane, an alkene is formed.

This is an example of a dehydrogenation reaction.

- (a) Under certain conditions the dehydrogenation of propane forms propene and a dynamic equilibrium is reached.
 - (i) State what is meant by dynamic in this context.

(1)






10 When hydrogen is removed from an alkane, an alkene is formed.

This is an example of a dehydrogenation reaction.

- (a) Under certain conditions the dehydrogenation of propane forms propene and a dynamic equilibrium is reached.
 - (i) State what is meant by dynamic in this context.





This looks correct but they have said to form propene on the last line instead of propane and so simple error stopped the mark from being awarded.

0 marks



Candidates do need to take care when writing the names of various substances – an incorrect letter can make a huge difference.

(1)

Question 10 (a)(ii)

Most candidates knew that they would have to write about the effect of temperature, pressure and the presence of a catalyst to answer this question in its entirety. Most candidates could tackle the idea that a high temperature would be needed to achieve a high yield of propene since the reaction was endothermic and that it would also increase the rate of attainment of equilibrium. Several candidates struggled with the pressure required to maximise yield and rate production. The more astute candidate realised that since the left side of the equation contained just one mole of gas and the right two moles of gas, a low pressure would favour the yield but would also lower the rate of production. The effect of a catalyst on the equilibrium generally worked well in this question.

*(ii) The equation for this equilibrium reaction is

 $\begin{array}{rcl} & & & & \\ & & & \\ & & & \\ &$

The forward reaction takes in heat energy and is endothermic. A manufacturer produces large quantities of propene using this equilibrium reaction.

Suggest, with explanations, suitable conditions that the manufacturer could use to maximise the yield and rate of production of propene from propane.

(6)

the manufacturer could issor decrease the press temperature so more properse at equilibrium shift the increase temperature Decondly the menufacturer could decrease Presi Mone is mude as pressure so propene are MOVE Moleules on product site. . 50 product shift bo the world Decisyon the manufacturer could add a catalyst 5.th the products and reaction

However the mennfudurer must find a comprimie
between effinciency and money For example, decreasing the pressue
is good but up it would cost a lot of money to
meintain the pressure as A all the pipes and vesids need
to be checked regentering regarding Furthermore decreasing
the borge of temperature is more estimat but is the
menufacturer has a lot of customen, faster possibletion is
better them more efficient.



Level 2 – 3 marks

In the first paragraph, decreasing the temperature does not shift equilibrium to the products side, so there was nothing here to credit. In the second paragraph, decreasing (or a low) pressure does favour the products side – effect on yield was given along with an explanation. Finally the effect of adding a catalyst does have a correct statement about increased rate.

Two factors were discussed, one with an explanation, so this scored 3 marks.

*(ii) The equation for this equilibrium reaction is

 $C_3H_8(g) \rightleftharpoons C_3H_6(g) + H_2(g)$ propane propene

The forward reaction takes in heat energy and is endothermic. A manufacturer produces large quantities of propene using this equilibrium reaction.

Suggest, with explanations, suitable conditions that the manufacturer could use to maximise the yield and rate of production of propene from propane.

(6)

Endathermic reactions cavour higher temperatures. Higher temperatures mean particles have more kinetic energy meaning there are more successful coursions which increases rate 90 production of propene. Endothermic reactions also favour higher pressure. Higher pressure means there are more particles in a given volume resulting in more prequent successful coursions which also increases rate of production tomme pressure and temperature will increase rate of production be obtained from lower temperatures, a catalyst (an be used. This makes

à less dangerous as high very nigh temperature	
and pressure and aren't required. Therefore, to	
maximise yield and rate, high temperature and high	
pressure can be used in the prescence of a catculyst.	



Within this answer, use of higher temperature was discussed with an explanation based on collision theory for rate. There was also the use of higher pressure would increase the rate of production with an explanation based on collision theory. The effect of catalyst on yield was linked with the use of a lower temperature but did not take into account effect of equilibrium on yield of product by also favouring reactant side as well.

So two factors discussed with explanation of rate – 4 marks.

*(ii) The equation for this equilibrium reaction is

$$C_3H_8(g) \rightleftharpoons C_3H_6(g) + H_2(g)$$

propane propene

The forward reaction takes in heat energy and is endothermic. A manufacturer produces large quantities of propene using this equilibrium reaction.

Suggest, with explanations, suitable conditions that the manufacturer could use to maximise the yield and rate of production of propene from propane.

(6) · · ·



The first part of the answer that is creditworthy is on line 5 – 'however an increased temperature also increases the rate of production'. Later on in the answer, the candidate wrote that increasing pressure increases the rate of reaction. These two simple statements keeps this in level 1, but is over two of the 3 conditions (temperature, pressure, presence of a catalyst) that gave it 2 marks.

Question 10 (b)

This should have been a straightforward Avogadro's law question where 1 mole of propane would form 1 mole of propene as shown by the equation. So 300 dm³ of propane would form 300 dm³ of propene. Many candidates tried a variety of different calculations leading to an incorrect answer.

Question 10 (c)

Candidates need to appreciate that in any calculation on an examination paper at this level, all the information they need will be given in the question. Many candidates incorrectly thought that they had to work out the relative formula masses of propane and propene and then to divide the volume of propane by its relative formula mass, which got them nowhere. These candidates didn't seem to know what to do with the volume of 1 mole of gas as given in the question.

Many candidates, however, calculated the number of moles of propane (and hence hydrogen) from its volume and the volume occupied by 1 mol of gas. Those that went on to calculate the mass of hydrogen in kilograms then had two further hurdles to get over. The first was to multiply the number of moles of hydrogen x relative formula mass of H_2 and the second was to divide the mass by 1000 to convert it into kilograms. Only a minority managed to cross both hurdles.

(c) 900 dm³ of propane, measured at room temperature and pressure, were dehydrogenated to form propene.

 $\begin{array}{rcl} C_3H_8(g) \ \rightleftharpoons \ C_3H_6(g) \ + \ H_2(g) \\ propane & propene \end{array}$

Calculate the maximum mass, in kg, of hydrogen formed in this reaction.

(relative atomic mass: H = 1.0; 1 mol of any gas at room temperature and pressure occupies 24 dm³)

900 dm 3 - 24 = 37.5 mol of propane 1:1 ravio 37.5 mol of hydrogen 37.5 Kg 37.5 moi x 1 900000 cm3 - ZU = 37500mo. mass of hydrogen = 37.5 kg ۱

(4)



This answer was given 2 marks.

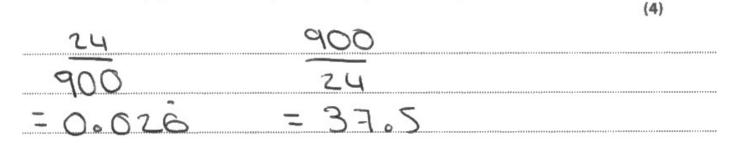
Correct calculation of the number of moles of propane was followed up with showing that the there was a 1:1 ratio, so the number of moles of hydrogen was the same. Up to here, 2 marks were scored. After that the relative atomic mass of hydrogen was used in place of relative formula mass and this was then followed by an incorrect assumption that the units would then be in kg. (c) 900 dm³ of propane, measured at room temperature and pressure, were dehydrogenated to form propene.

 $C_3H_8(g) \rightleftharpoons C_3H_6(g) + H_2(g)$ propane propene

Calculate the maximum mass, in kg, of hydrogen formed in this reaction.

(relative atomic mass: H = 1.0;

1 mol of any gas at room temperature and pressure occupies 24 dm³)



Results Plus Examiner Comments

This answer was given 0 marks.

The candidate has carried out 2 different calculations to give a part stage correct answer of 37.5 and an incorrect calculation. It's unsure from this which was the final answer as the answer line was blank, so no marks.



Examiners do not pick the best answer if more than one is given. All the candidate needed to do here was to put a line through the one they thought was incorrect, the examiner would then be able to mark the other one. (c) 900 dm³ of propane, measured at room temperature and pressure, were dehydrogenated to form propene.

$$C_3H_8(g) \rightleftharpoons C_3H_6(g) + H_2(g)$$

propane propene


Calculate the maximum mass, in kg, of hydrogen formed in this reaction.

(relative atomic mass: H = 1.0; 1 mol of any gas at room temperature and pressure occupies 24 dm³)

		-	
			ъ.
	-	æ	
- 1	_	Ŧ	

5 moles S=MOLESXM-6 SXRTZ - 6.071 **** 1000

mass of hydrogen = 0.07-S kg



Although the 2nd line contains an error [$1 \times 6 = 6$ not sure where the '6' comes from], the candidate corrected this error in the 3rd line from 6 to 2 (relative formula mass of H₂) to give the mass of hydrogen in grams. Correct conversion to kilograms then followed.

Paper Summary

Based on the performance in this examination paper, candidates should

- practice in plotting and drawing graphs, especially with selecting an appropriate scale which makes the plotting of points easier
- recognise types of experiments that can be carried out in a school lab and those that are only workable in an industrial setting
- understand the purpose of each step in the sequence given in the method of the core practicals listed in the specification
- read information given in the stem of the question so that they do not repeat the information in their responses
- practice the different types of calculation found in the specification: candidates must be discouraged from giving two (or more) options for routes of calculations because ultimately, they could lose all the marks if no answer appears on the answer line
- avoid giving more points than asked for in their response as they may lose them marks if they include an incorrect point
- read their responses so that they do not contradict what they are trying to write
- be encouraged to spend some time improving their handwriting, at least to a level that makes it legible. Candidates can lose marks if examiners cannot read what they have written. The use of labelled diagrams may be helpful in some cases.

Grade boundaries

Grade boundaries for this, and all other papers, can be found on the website on this link:

https://qualifications.pearson.com/en/support/support-topics/results-certification/gradeboundaries.html

Pearson Education Limited. Registered company number 872828 with its registered office at 80 Strand, London WC2R 0RL.